



NAV: 123.13 EUR





UBAM - POSITIVE IMPACT EQUITY

Monthly Institutional Factsheet | 31.05.2024

Marketing Communication for Professional Investors in Switzerland or Professional Investors as defined by the relevant laws, Fund classification under the Sustainable Financial Disclosure Regulation (SFDR): Article 9

PERFORMANCE & KEY METRICS

PERFORMANCE					
	Fund ¹	Index ²			
May 2024	5.10%	3.26%			
YTD	9.90%	10.14%			
1Y	10.65%	17.57%			
3Y	-11.39%	27.37%			
5Y	24.04%	58.17%			
10Y	-	-			
Since inception*	23.13%	56.13%			
2023	1.02%	15.83%			
2022	-25.99%	-9.49%			
2021	13.08%	25.13%			

^{*}Inception date: 28.09.2018

The fund is actively managed. Past performance is not a guide to current or future results. See the disclaimer at the end of this document.

ISIN: LU1861462635 (IC - Share EUR)



* rebased at 100





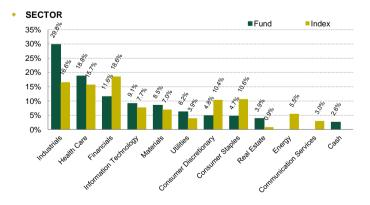
KEY METRICS**

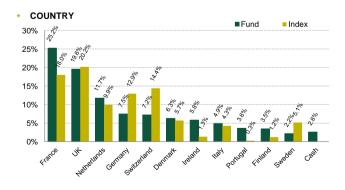
	Fund ¹	Index ²		Fund ¹	Index ²
Annualised Volatility %	18.40	17.84	Sharpe Ratio	0.20	0.50
Annualised Tracking Error %	7.93	-	Information Ratio	-0.65	-
Beta	0.93	-	Jensen's Alpha %	-4.58	-
Max Drawdown %	-36.11	-31.55	Active Share	81.61	-
Drawdown begins at	03.09.2021	14.02.2020	Dividend Yield %	2.74	-
Period to recover (number of weeks)	≥ 31	53	AUM (EUR Mn)	130.56	-

^{**}Statistics computed over the last 5 years except Active share, Dividend Yield and AUM which are based on the current portfolio holdings

Source: UBP; data as at 31.05.2024

PORTFOLIO BREAKDOWNS





¹ Based on UBAM - Positive Impact Equity IC-Share net of fees, EUR, ISIN: LU1861462635

² The index is the MSCI Europe NR, provided for information purposes only. The investment objective does not aim to replicate the index.

CURRENCY Index 70% 60% 50% 40% 8, 4, 8, 8, 30% 20% 10% 0% EUR GBP JPY NOK CHF DKK USD SEK

Source: UBP; data as at 31.05.2024

The index is the MSCI Europe NR, provided for information purposes only. The investment objective does not aim to replicate the index.

TOP 10 HOLDINGS

	Portfolio Weight	Index Weight		
Name	(end)	(end)	Country	Sector
ASTRAZENECA PLC	4.46%	2.15%	UK	Health Care
NOVO NORD BR/RG-B	4.16%	3.93%	Denmark	Health Care
ASML HLDG	3.95%	3.40%	Netherlands	Information Technology
SCHNEIDER ELECTRIC	3.63%	1.20%	France	Industrials
TRANE TECH RG	3.29%		Ireland	Industrials
PRYSMIAN	3.08%	0.15%	Italy	Industrials
SPIE	3.06%		France	Industrials
ARCADIS	3.03%		Netherlands	Industrials
NATWEST GRP RG	2.98%	0.20%	UK	Financials
GEA GROUP AG	2.72%	0.06%	Germany	Industrials
Total	34.4%	11.1%		

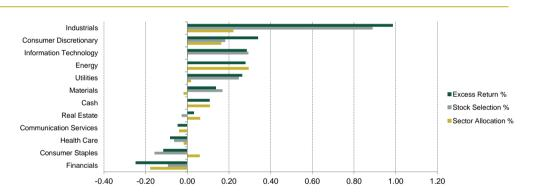
Source: UBP; data as at 31.05.2024

The index is the MSCI Europe NR, provided for information purposes only. The investment objective does not aim to replicate the index.

PERFORMANCE ATTRIBUTION

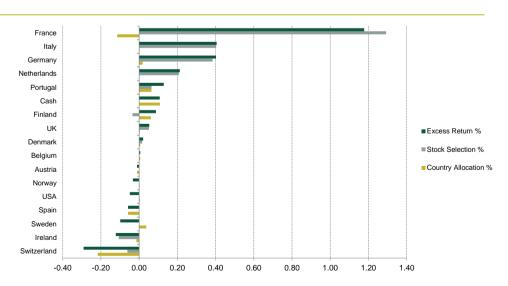
SECTOR PERFORMANCE ATTRIBUTION

Period	30/04/2024 - 31/05/2024
Net Return %	5.10
Index Return %	3.26
Excess Return %	1.83
Allocation %	0.68
Selection %	1.44
Currency %	-0.18
Residual %	0.00
Others %	-0.11



COUNTRY PERFORMANCE ATTRIBUTION

Period	30/04/2024 - 31/05/2024
Net Return %	5.10
Index Return %	3.26
Excess Return %	1.83
Allocation %	-0.10
Selection %	2.22
Currency %	-0.18
Residual %	0.00
Others %	-0.11



Source: UBP; data as at 31.05.2024

Past performance is not a guide to current or future results. See the disclaimer at the end of this document.

TOP CONTRIBUTORS / DETRACTORS

MAIN RELATIVE CONTRIBUTORS

	Portfolio	Index	Portfolio	Portfolio	Excess Return		
Name	Weight (avg)	Weight (avg)	Return	Contribution	Contribution	Country	Sector
PRYSMIAN	3.14%	0.14%	17.20%	0.51%	0.40%	Italy	Industrials
SPIE	2.95%		12.87%	0.36%	0.28%	France	Industrials
BEFESA RG	1.51%		21.95%	0.29%	0.26%	Germany	Industrials
ELIS	2.32%		12.22%	0.27%	0.21%	France	Industrials
LVMH		2.07%			0.18%	France	Consumer Discretionary

MAIN RELATIVE DETRACTORS

	Portfolio	Index	Portfolio	Portfolio	Excess Return		
Name	Weight (avg)	Weight (avg)	Return	Contribution	Contribution	Country	Sector
PEARSON PLC	2.25%	0.07%	-2.49%	-0.05%	-0.13%	UK	Consumer Discretionary
INTERTEK GROUP	2.61%	0.09%	-1.75%	-0.05%	-0.13%	UK	Industrials
KERRY GRP-A-	1.85%	0.12%	-3.71%	-0.07%	-0.12%	Ireland	Consumer Staples
UBS GROUP N		0.87%			-0.12%	Switzerland	Financials
VUSIONGROUP	0.78%		-5.64%	-0.05%	-0.07%	France	Information Technology

Source: UBP; data as at 31.05.2024

The index is the MSCI Europe NR, provided for information purposes only. The investment objective does not aim to replicate the index.

Past performance is not a guide to current or future results. See the disclaimer at the end of this document.

HISTORICAL ANALYSIS

PORTFOLIO DATA

	May-24	Apr-24	Mar-24	Feb-24	Jan-24	Dec-23	Nov-23
Top 10 holdings weight	34.4%	34.9%	33.6%	32.9%	32.6%	32.2%	32.8%
Number of holdings	48	50	50	51	50	49	48
Tracking Error (1 year)	4.6%	4.2%	4.8%	4.7%	4.7%	4.9%	4.7%
Beta (1 year)	1.08	1.09	1.11	1.06	1.07	1.02	0.99
Large Caps (> EUR 10 billion)	59.3%	59.9%	58.2%	58.4%	59.0%	61.8%	60.1%
Mid Caps (EUR 2-10 billion)	31.5%	30.9%	33.0%	32.2%	31.2%	29.0%	30.9%
Small Caps (< EUR 2 billion)	9.2%	9.2%	8.8%	9.4%	9.8%	9.2%	9.0%

BETA AND TRACKING ERROR - TRAILING 52 WEEKS



Source: UBP; data as at 31.05.2024

NON-FINANCIAL DATA

IMAP Score

	Fund*
IMAP Score	14.6

I: Intentionality /5: What is the company's stated strategy? What proportion of capex/R&D is allocated to this solution?

M: Materiality /5: What % revenues are derived from areas generating a positive impact? Are there any conflicting business lines?

A: Additionality /5: Is this company a global leader/dominant in its field? Is there a uniqueness of technology, approach?

P: Potentiality / 5: What is the potential for this product or process to have a significant effect on the world? IS it a "game changer"?

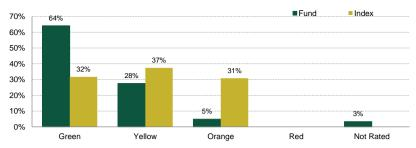
ESG Quality Score and Rating

	Fund	Index
ESG Quality Score	8.1	7.9
Environmental	6.6	6.4
Social	5.3	5.3
Governance	7.1	6.5
ESG Rating	AA	AA

Sources: UBP and MSCI ESG Research LLC - Reproduced by permission; data as at 31.05.2024

IMAP Score /20 and ESG Quality Score /10

ESG CONTROVERSIES FLAG*



Weighted Average Carbon Intensity (Tons CO2 / Sales in million of USD)

	Fund	Index
Weight Average Carbon Intensity	115.6	88.0

Source: @2024 MSCI ESG Research LLC - Reproduced by permission; data as at 31.05.2024

Although UBP SA's information providers, including without limitation, MSCI ESG Research LLC and its affiliates (the "ESG Parties"), obtain information from sources they consider reliable, none of the ESG Parties warrants or guarantees the originality, accuracy and/or completeness of any data herein. None of the ESG Parties makes any express or implied warranties of any kind, and the ESG Parties hereby expressly disclaim all warranties of merchantability and fitness for a particular purpose, with respect to any data herein. None of the ESG Parties shall have any liability for any errors or omissions in connection with any data herein. Further, without limiting any of the foregoing, in no event shall any of the ESG Parties have any liability for any direct, indirect, special, punitive, consequential or any other damages (including lost profits) even if notified of the possibility of such damages.

APPENDIX

FSG Rating

The ESG Rating is derived from ESG Quality Score. The score is mapped to a seven-letter scale: best (AAA) to worst (CCC). The ESG Quality Score is mapped to a Letter Rating as follows: [8.6,10] -> AAA; [7.1, 8.6] -> AAA; [5.7, 7.1] -> A; [4.3, 5.7] -> BBB; [2.9, 4.3] -> BB; [1.4, 2.9] -> B, [0; 1.4] -> CCC.

ESG Quality Score

The ESG Quality Score represents either the ESG Ratings Final Industry-Adjusted Score or Government Adjusted ESG Score of the issuer. ESG Ratings indicate how well an issuer manages its most material ESG risks relative to sector peers. Government Ratings indicates overall environmental, social, and governance (ESG) performance of a region. While the three underlying scores (Environmental, Social, Governance) are absolute scores, the ESG Quality Score is relative to industry/regional peers and thus cannot be easily deducted from the three underlying scores.

Environmental Score

The ESG Environmental Score represents either the Intangible Value Assessment (IVA) Environmental Pillar Score or Government Rating Environmental Pillar Score of the issuer. The score indicates how well an issuer manages its environmental issues. Score ranges from 0-10. The Environmental Pillar Score represents the weighted average of all Key Issues that fall under the Environment Pillar.

Social Score

The ESG Social Score represents either the Intangible Value Assessment (IVA) Social Pillar Score or Government Rating Social Pillar Score of the issuer. The score indicates how well an issuer manages its social issues. Score ranges from 0-10. The Social Pillar Score represents the weighted average of all Key Issues that fall under the Social Pillar.

Governance Score

The ESG Governance Score represents either the Intangible Value Assessment (IVA) Governance Pillar Score or Government Rating Governance Pillar Score of the issuer. The score indicates how well an issuer manages its governance issues. Score ranges from 0-10. The Governance Pillar Score represents the weighted average of all Key Issues that fall under the Governance Pillar.

Name	UBAM - Positive Impact Equity	Applicable Management fee ¹	AC EUR: 1.50% IC EUR: 1.00% UC EUR: 1.00%	APC EUR: 1.00% IPC EUR: 0.63% UPC EUR: 0.63%
Legal form	Sub-fund of UBAM, Luxembourg Incorporated SICAV, UCITS	Performance fee	10% above MSCI Europe E (applicable only to P-share:	Equity Net Return
Base Currency	EUR	Registered Countries ²	AT, CH, DE, DK, ES, FI, FF SG,	R, IT, LU, NL, NO, PT, SE, UK, KR,
Other Currency Share Classes	AUD, CHF, GBP, JPY, USD, SEK	ISIN	AC EUR: LU1861460340 IC EUR: LU1861462635 UC EUR: LU1861464847	APC EUR: LU1861461405 IPC EUR: LU1861463799 UPC EUR: LU1861465224
Cut-off time	13:00 (LU time)	Bloomberg Ticker	AC EUR: UBPIACE LX IC EUR: UBPIICE LX	APC EUR: UBPAPCE LX IPC EUR: UBPIIPC LX
Inception date	28/09/2018	Investment Manager	Union Bancaire Privée, UB	P SA
Minimum Investment	None	Depositary Bank	BNP Paribas S.A. Luxembo	ourg Branch
Liquidity	Daily	Administrator	CACEIS Bank, Luxembour	g Branch

¹ Main share classes mentioned. Other share classes are available. I: Institutional share class. U: RDR compliant share class. C: Capitalisation share class. P: Performance-fee share class.

Subscriptions to shares of the Fund can only be made on the basis of the current Key Investor Information Document (KIID), the full prospectus of the Fund, accompanied by the latest available audited annual report and the latest semi-annual report, if published thereafter and available from the fund's headquarters, the general distributor (Union Bancaire Privée, UBP SÁ, Geneva), or from the local representative for their country

DISCLAIMER

This is a marketing document and is intended for informational and/or marketing purposes only. It is intended to be used only by the person(s) to whom it was delivered. It may not be reproduced (in whole or in part) or delivered, given, sent or in any other way made accessible, to any other person without the prior written approval of Union Bancaire Privée, UBP SA or any entity of the UBP Group (UBP). This document reflects the opinion of UBP as of the date of issue. This document is for distribution, only to persons who are Professional clients or an equivalent category of investor as defined by the relevant laws (all such persons together being referred to as "Relevant Persons".)

This document resons it is not intended for distribution, publication, or use, in whole or in part, in any jurisdiction where such distribution, publication, or use would be unlawful, nor is it directed at any person or entity at which it would be unlawful to direct such a document. In particular, this document may not be distributed in the United States of America.) This document has not been produced by UBPs and is not to be considered financial research. It is not subject to any guidelines on financial research and independence of financial analysis. Reasonable efforts have been made to ensure that the content of this document is based on information and data obtained from reliable sources. However, UBP has not verified the information from third sources in this document and does not guarantee its accruacy or completeness. UBP makes no representations, provides no warranty and gives no undertaking, express or implied, regarding any of the information, projections or opinions contained herein, nor does it accept any illustribute versus provides or intended the information or to correct any errors, omissions or misstatements. The information contained herein is subject to change without prior notice. UBP gives no undertaking to update this document or to correct any inaccuracies in it which may become apparent. This document may re

Pursuant to Regulation (FU) 2019/2088 of the European Parliament and of the Council of 27 November 2019 on sustainability-related disclosures in the financial services sector (the "Disclosures Regulation" or "SEDR"), funds are required to make certain Pursuant to Regulation (EU) 2019/2088 of the European Parliament and of the Council of 27 November 2019 on sustainability-related disclosures. Funds falling under the scope of Article 6 of the SFDR are those which have been deemed not to pursue an investment approach that explicitly promotes environmental or social characteristics or hot sustainability risks as further described in the fund's prospectus. Funds falling under the scope of Article 8 of 9 of the SFDR are those which have subject to sustainability risks as further described in the fund's prospectus. Funds falling under the scope of Article 8 or 9 of the SFDR are those subject to sustainability risks within the meaning of the SFDR. The sustainability risks as further described in the prospectus. In addition, unless otherwise specified, all funds apply the UBP Responsible investment policy, which is available on <a href="https://www.ubp.com/en/investment-sepsis/ersponsible-investment-sepsis/ersponsible-investment-sepsis/ersponsible-investment-sepsis/ersponsible-investment-sepsis/ersponsible-investment-sepsis/ersponsible-investment-sepsis/ersponsible-investment-sepsis/ersponsible-investment-sepsis/ersponsible-investment-sepsis/ersponsible-investment-sepsis/ersponsible-investment-sepsis/ersponsible-investment-sepsis/ersponsible-investment-sepsis/ersponsible-investment-sepsis/ersponsible-investment-sepsis/ersponsible-investment-sepsis/ersponsible-investment-sepsis-investm

This content is being made available in the following countries:

Switzerland: UBP is authorised and regulated in Switzerland by the Swiss Financial Market Supervisory Authority (FINMA). The head office is Union Bancaire Privée, UBP SA, 96-98 rue du Rhône, P.O. Box 1320, 1211 Geneva 1, Switzerland.

United Kingdom: UBP is authorised in the United Kingdom by the Prudential Regulation Authority (PRA) and is subject to regulation by the Financial Conduct Authority (FCA) and limited regulation by the PRA.

France: Sales and distribution are carried out by Union Bancaire Gestion Institutionnelle (France) SAS, a management company licensed by the French Autorité des Marchés Financiers, - licence n° AMF GP98041; 116, av. des Champs Elysées I 75008 Paris. France T +33 1 75 77 80 80 Fax +33 1 44 50 16 19 www.ubpamfrance.com

Luxembourg: through UBP Asset Management (Europe) S.A., a Management Company authorised under Chapter 15 of the Law of 17 December 2010 relating to undertakings for collective investment (the "2010 Law") and an Alternative Investment Fund Manager authorised under the Law of 12 July 2013 (the "AIFM Law"), which manages undertakings for collective investment subject to Part I of the 2010 law and other types of funds which qualify as alternative investment funds. 287-289, route d'Arlon P.O. Box 79 1150 Luxembourg T +352 228 007-1 F +352 228 007 221.

Hong Kong: UBP Asset Management Asia Limited (CE No.: AOB278) is licensed with the Securities and Futures Commission to carry on Type 1 – Dealing in Securities, Type 4 – Advising on Securities and Type 9 – Asset Management regulated nong nong: USP ASSET Management Asia Limited (LE Not. ANDEZO) is licensed with the Securities and Futures Commission to Carry on Type 1 – Dealing in Securities, 1994 4 – Anvising on Securities and Type 9 – Asset Management regulated activities. The document is intended only for Institutional or Corporate Professional Investors and not for public distribution. The contents of this document have not been reviewed by the Securities and Futures Commission in Hong Kong, Investment involves risks. Past performance is not indicative of future performance. Investors should refer to the fund prospectus for further details, including the product features and risk factors. The document is intended only for Institutional Professional Investand not for public distribution. The contents of this document and any attachmental factors. The information does not take into account your specific investment objectives, financial situation and investment needs and is not designed as a substitute for professional advice. You should seek independent professional advice regarding the suitability of an investment product, taking into account your specific investment objectives, financial situation and investment needs before making an investment. The contents of this document and any attachments/links contained in this document have been prepared in good faith. UBP Asset Management Asia Limited (UBP AM Asia) and all of its affiliates accept no lability for any errors or omissions. Please note that the information any also have become outdated since its publication. UBP AM Asia makes no representation that such information is accurate, reliable or complete. In particular, any information sourced from third parties is not necessarily endorsed by UBP AM Asia has not checked the accuracy or completeness of such third-party information.

Singapore: This document is intended only for accredited investors and institutional investors as defined under the Securities and Future es Act (Cap. 289 of Singapore) ("SFA"). Persons other than accredited investors or institutional investors under the SFA. This document has not been registered as a prospectus with the MAS. Accordingly, this document or material relates will only be made available to clients who are accredited investors or institutional investors under the SFA. This document has not been registered as a prospectus with the MAS. Accordingly, this document or material in connection with the offer or sale, or invitation for subscription or purchase, of this product may not be circulated or distributed, nor may the product be offered or sold, or be made the subject of an invitation for subscription or purchase, whether directly or indirectly, to persons in Singapore other t han (i) to institutional investors under Section 274 or 304 of the Securities and Futures Act (Cap. 289) of Singapore ("SFA"), (iii) to relevant persons pursuant to Section 275 (1) or 305(1), or any persons pursuant to Section 275 (1) or 305(1) or Authority of Singapore

Any subscriptions not based on the funds' latest prospectuses, KIDs or KIIDs (as appropriate), annual or semi-annual reports or other relevant legal documents (the "Funds' Legal Documents") shall not be acceptable. The KID is also available in the local angluage of each country where the share class is registered and available on UBP Website https://www.ubp.com/enfunds.html. The Funds' Legal Documents must be obtained free of charge from Union Bancaire Device. UPP SA, 96-98 rue du Rhône, P.O. Box 1320, 1211 Geneva 1, Switzerland (UBP), from UBP Asset Managemus (Europe) S.A., 267-289 route of Arlon, 1150 Luxembourg, Grand Duchy of Luxembourg, and Torm Union Bancaire Gestion Institutionnelle (Far avenue des Charps-Enysées, 75008 Paris, France. The English version of the prospectus of the Fund as well as a summary of investor in right saccolated with an investment in the Fund are available on www.ubp.com. The funds' Legal Documents may be obtained free of charge from Charps-Enysées, 75008 Paris, France. The English version of the prospectus of the Fund as well as a summary of investor right associated with an investment in the Fund are available on www.ubp.com. The funds' as management of the marketing of its collective investment undertakings in accordance with Article 93a of Directive 2009/65/EC. The Swiss representative and paying agent of the foreign funds mentioned herein is UBP. The Funds' Legal Documents may be obtained free of charge from UBPs, as indicated above.

² We remind you that depending on the country, certain share classes may or may not be registered. Please inform yourself about them before any subscription.