

ISIN: LU1808451352 (IC - Share EUR)

UBAM - EURO CORPORATE IG SOLUTION

Monthly Institutional Factsheet | 31.05.2024

Marketing communication for Professional Investors in Switzerland or Professional Investors as defined by the relevant laws, Fund classification under the Sustainable Financial Disclosure Regulation (SFDR): Article 8

PERFORMANCE & KEY METRICS

| PERFORMANCE | | | | |
|------------------|-------------------|--------------------|--|--|
| | Fund ¹ | Index ² | | |
| May 2024 | -0.04% | 0.23% | | |
| YTD | -1.34% | -0.50% | | |
| 1Y | 3.59% | 5.17% | | |
| 3Y | -6.31% | -7.51% | | |
| 5Y | -4.15% | -3.59% | | |
| 10Y | - | - | | |
| Since inception* | -1.48% | -0.73% | | |
| 2023 | 8.23% | 8.20% | | |
| 2022 | -12.41% | -13.95% | | |
| 2021 | -0.21% | -1.02% | | |

*Inception date : 10.07.2018

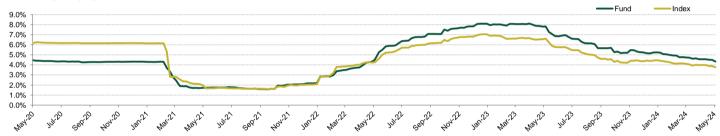
The fund is actively managed. Past performance is not a guide to current or future results. See the disclaimer at the end of this document.



* rebased at 100 Source: UBP; data as at 31.05.2024

NAV: 98.52 EUR

1 YEAR-ROLLING VOLATILITY



Source: UBP; data as at 31.05.2024

KEY METRICS

| | Fund | Index |
|-------------------------------------------|-------|-------|
| Carry and roll-down*, in % | 4.1 | 3.9 |
| Modified duration, in years | 3.3 | 4.5 |
| European credit spread duration, in years | 4.2 | 4.7 |
| US credit spread duration, in years | 1.1 | - |
| Credit spread duration, in years | 5.2 | 4.7 |
| Size, in M EUR | 682.9 | - |
| Volatility (260 days), in % | 4.4 | - |

^{*}Spread+ Interest rate yield+ 12-month expected roll-down (Spread+ interest rate yield = carry)

Source: Bloomberg, UBP; data as at 31.05.2024

MARKET VALUATION

CARRY AND ROLL-DOWN IN EUR

| | Interest rate carry & roll-down | Credit carry & roll-down | Implied Repo | Cash | Total carry & roll-down |
|-------------------------------|------------------------------------|-----------------------------|-----------------|------|-------------------------------|
| EUR IG bond | 2.6 | 1.3 | 0.0 | 0.0 | 3.9 |
| EUR IG credit via derivatives | 2.5 | 1.0 | -3.7 | 3.9 | 4.1 |

Source: UBP; data as at 31.05.2024

PERFORMANCE ATTRIBUTION

| MTD Performance | Fund | Index* |
|--------------------------|--------|--------|
| Credit Performance | 0.17% | 0.31% |
| Rates Performance | -0.16% | -0.07% |
| Total return before fees | 0.01% | 0.23% |

| YTD Performance | Fund | Index* |
|--------------------------|--------|--------|
| Credit Performance | 0.67% | 2.03% |
| Rates Performance | -1.88% | -2.53% |
| Total return before fees | -1 20% | -0.50% |

Performance attribution figures are shown gross of fees

Past performance is not a guide to current or future results. See the disclaimer at the end of this document.

Based on IC-Share class (LU1808451352, UBMSEULLX), net of fees. The name UBAM - High grade Euro Income was changed to UBAM - Euro Corporate IG Solution as of 31.03.2020.

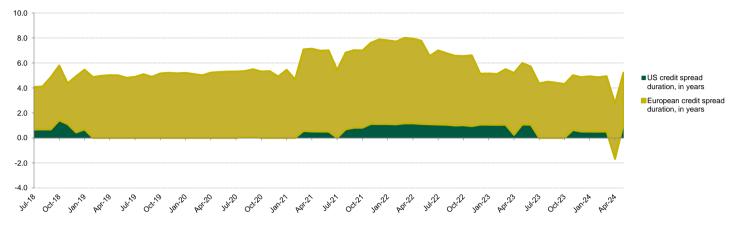
² The index is the ICE BofAML Euro Large Cap Corporate Index, provided for information purposes only. The investment objective does not aim to replicate the index.

^{*}The index is the ICE BofAML Euro Large Cap Corporate Index, provided for information purposes only. The investment objective does not aim to replicate the index.

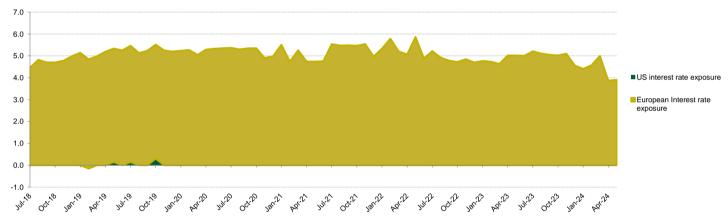
PORTFOLIO DATA

| May-24 | Apr-24 | Mar-24 | Feb-24 | Jan-24 | Dec-23 | Nov-23 |
|--------|------------------------------------------------|------------------------------------------------------------------------------|-----------------------------------------------------------------------------------------------------|----------------------------------------------------------------------------------------------------------------------------------|---------------------------------------------------------------------------------------------------------------------------------------------------------------|--------------------------------------------------------------------------------------------------------------------------------------------------------------------------------------------|
| 4.1 | 3.7 | 3.9 | 4.1 | 3.8 | 3.1 | 3.2 |
| 3.3 | 3.2 | 4.2 | 3.7 | 4.4 | 4.7 | 5.2 |
| BBB+ | BBB+ | BBB+ | BBB+ | BBB+ | BBB+ | BBB+ |
| 5.2 | 2.8 | 4.9 | 4.9 | 4.9 | 4.9 | 5.0 |
| 4.2 | 4.4 | 4.4 | 4.4 | 4.4 | 4.4 | 4.4 |
| 1.1 | -1.7 | 0.5 | 0.5 | 0.5 | 0.5 | 0.6 |
| 3.9 | 3.9 | 5.0 | 4.6 | 4.4 | 4.6 | 5.1 |
| 0.0 | 0.0 | 0.0 | 0.0 | 0.0 | 0.0 | 0.0 |
| | 4.1 3.3 BBB+ 5.2 4.2 1.1 3.9 | 4.1 3.7 3.3 3.2 BBB+ BBB+ 5.2 2.8 4.2 4.4 1.1 -1.7 3.9 3.9 | 4.1 3.7 3.9 3.3 3.2 4.2 BBB+ BBB+ BBB+ 5.2 2.8 4.9 4.2 4.4 4.4 1.1 -1.7 0.5 3.9 3.9 5.0 | 4.1 3.7 3.9 4.1 3.3 3.2 4.2 3.7 BBB+ BBB+ BBB+ BBB+ 5.2 2.8 4.9 4.9 4.2 4.4 4.4 4.4 1.1 -1.7 0.5 0.5 3.9 3.9 5.0 4.6 | 4.1 3.7 3.9 4.1 3.8 3.3 3.2 4.2 3.7 4.4 BBB+ BBB+ BBB+ BBB+ BBB+ 5.2 2.8 4.9 4.9 4.9 4.2 4.4 4.4 4.4 4.4 1.1 -1.7 0.5 0.5 0.5 3.9 3.9 5.0 4.6 4.4 | 4.1 3.7 3.9 4.1 3.8 3.1 3.3 3.2 4.2 3.7 4.4 4.7 BBB+ BBB+ BBB+ BBB+ BBB+ BBB+ 5.2 2.8 4.9 4.9 4.9 4.9 4.2 4.4 4.4 4.4 4.4 4.4 1.1 -1.7 0.5 0.5 0.5 0.5 3.9 3.9 5.0 4.6 4.4 4.6 |

CREDIT SPREAD DURATION



INTEREST RATE EXPOSURE



ESG SECTION

| | Fund | Index |
|-------------------|------|-------|
| ESG Quality Score | 7.6 | 7.3 |
| Environmental | 6.2 | 7.1 |
| Social | 8.1 | 5.0 |
| Governance | 8.3 | 5.9 |
| ESG Rating | AA | AA |

Source: @2024 MSCI ESG Research LLC – Reproduced by permission; data as at 31.05.2024 ESG Quality Score /10

| | Fund | Index | |
|--------------------------------------------|-------|-------|--|
| Weight Average Carbon Intensity* | 0.0 | 106.2 | |
| Weighted Average Carbon Intensity Coverage | 0.0% | 98.0% | |
| Weight Average GHG Intensity** | 192.5 | 0.0 | |
| Weighted Average GHG Intensity Coverage | 95.8% | 0.0% | |

Source: @2024 MSCI ESG Research LLC - Reproduced by permission; data as at 31.05.2024

*(tons CO2e/\$M Sales) - Corporate issuers

**(tons CO2e/\$M GDP) - Sovereign issuers

Source: @2024 MSCI ESG Research LLC - Reproduced by permission; data as at 31.05.2024

Although UBP SA's information providers, including without limitation, MSCI ESG Research LLC and its affiliates (the "ESG Parties"), obtain information from sources they consider reliable, none of the ESG Parties warrants or guarantees the originality, accuracy and/or completeness of any data herein. None of the ESG Parties makes any express or implied warranties of any kind, and the ESG Parties hereby expressly disclaim all warranties of merchantability and fitness for a particular purpose, with respect to any data herein. None of the ESG Parties shall have any liability for any errors or omissions in connection with any data herein. Further, without limiting any of the foregoing, in no event shall any of the ESG Parties have any liability for any direct, indirect, special, punitive, consequential or any other damages (including lost profits) even if notified of the possibility of such damages.

ESG Rating

The ESG Rating is derived from ESG Quality Score. The score is mapped to a seven-letter scale: best (AAA) to worst (CCC). The ESG Quality Score is mapped to a Letter Rating as follows: [8.6,10] -> AAA; [7.1, 8.6] -> AA; [7.7, 7.1] -> A; [4.3, 5.7] -> BBB; [2.9, 4.3] -> BB; [1.4, 2.9] -> B, [0; 1.4] -> CCC.

ESG Quality Score

The ESG Quality Score represents either the ESG Ratings Final Industry-Adjusted Score or Government Adjusted ESG Score of the issuer. ESG Ratings indicate how well an issuer manages its most material ESG risks relative to sector peers. Government Ratings indicates overall environmental, social, and governance (ESG) performance of a region. While the three underlying scores (Environmental, Social, Governance) are absolute scores, the ESG Quality Score is relative to industry/regional peers and thus cannot be easily deducted from the three underlyling scores.

• Environmental Score

The ESG Environmental Score represents either the Intangible Value Assessment (IVA) Environmental Pillar Score or Government Rating Environmental Pillar Score of the issuer. The score indicates how well an issuer manages its environmental issues. Score ranges from 0-10. The Environmental Pillar Score represents the weighted average of all Key Issues that fall under the Environment Pillar.

Social Score

The ESG Social Score represents either the Intangible Value Assessment (IVA) Social Pillar Score or Government Rating Social Pillar Score of the issuer. The score indicates how well an issuer manages its social issues. Score ranges from 0-10. The Social Pillar Score represents the weighted average of all Key Issues that fall under the Social Pillar.

Governance Score

The ESG Governance Score represents either the Intangible Value Assessment (IVA) Governance Pillar Score or Government Rating Governance Pillar Score of the issuer. The score indicates how well an issuer manages its governance issues. Score ranges from 0-10. The Governance Pillar Score represents the weighted average of all Key Issues that fall under the Governance Pillar.

GENERAL INFORMATION

| Name | UBAM - Euro Corporate IG Solution | Applicable Management fee ¹ | AC EUR: 0.25% IC EUR: 0.15% UC EUR: 0.15% |
|--------------------------------------|-----------------------------------------------------|----------------------------------------|----------------------------------------------------------------------|
| Legal form | Sub-fund of UBAM, Luxembourg Domiciled SICAV, UCITS | Registered Countries ² | AT, CH, DE, DK, ES, FI, FR, IT, LU, NL, NO, PT, SE, UK, SG, |
| Base Currency | EUR | ISIN | AC EUR: LU1808450032 IC EUR: LU1808451352 UC EUR: LU1808452327 |
| Currency Hedged Share Classes | CHF, GBP, SEK, USD | Bloomberg Ticker | AC EUR: UBHGAEC LX IC EUR: UBHGIEC LX |
| Cut-off time | 13:00 (LU time) | Investment Manager | Union Bancaire Privée, UBP SA |
| Inception date | 10/07/2018 | Depositary Bank | BNP Paribas S.A. Luxembourg Branch |
| Minimum Investment | None | Administrator | CACEIS Bank, Luxembourg Branch |
| Liquidity | Daily | | |

¹ Main share classes mentioned. Other share classes are available. I: Institutional share class. U: RDR compliant share class. C: Capitalisation share class.

DISCLAIMER

This is a marketing document and is intended for informational and/or marketing purposes only, it is intended to be used only by the person(s) to whom it was delivered. It may not be reproduced (in whole or in part) or delivered, given, sent or in any other person with our person or person and in which it is not person or person or entity at which it would be unlawful to direct such a document. In particular, this document in person or entity at which it would be unlawful to direct such a document. In particular, this document with our person or entity at which it would be unlawful to direct such a document. In particular, this document has not been produced by UBP's financial analysis and is not to be considered financial research. It is not independence of financial analysis and is not to be considered financial research. It is not independence of financial analysis and is not to be considered financial research. It is not document has not been produced by UBP's financial analysis. Reasonable efforts have been made to ensure that the content of this document is based on information and data obtained from reliable sources. However, UBP has not verified the Information from third sources in this document and does not guarantee its accuracy or completeness. UBP makes no representations, provides no warranty and gives no undertaking, everpress or implicit, and the residual person or every inaccurate and the every interest o

UBP relies on information and data collected from third-party ESG data providers (the "ESG Parties"). Although UBP applies a proven process for selecting ESG Parties, this data may prove to be incorrect or incomplete. UBP's processes and proprietary ESG methodology may not necessarily appropriately capture ESG risks. Indeed, to date, data related to sustainability risks or PAb are either not available or not yet systematically and fully disclosed by issuers, may be incomplete and may follow various differing methodologies. Most of the information on ESG factors is abased on historical data that may not reflect the further ESG performance or risks of the investments. Although UBP's ESG Parties obtain information from sources they consider reliable, none of the ESG Parties warrants or guarantees the originality, accuracy and/or completeness of any data herein. None of the ESG Parties makes any express or implied warranties of any kind, and the ESG Parties hereby expressly disclaim all warranties of merchantability and fines for a particular purpose, with respect to any data herein. None of the ESG Parties shall accept any liability for any errors or omissions in connection with any data herein. Further, without limiting any of the foregoing, in no event shall any of the ESG Parties accept any liability for any direct, indirect,

Any subscriptions not based on the funds' latest prospectuses, KIDs or KIIDs (as appropriate), annual or semi-annual reports or other relevant legal documents (the "Funds' Legal Documents") shall not be acceptable. The KID is also available in the local language of each country where the share class is registered and available on UBP Website: https://www.ubp.com/en/funds.html. The Funds' Legal Documents may be obtained free of charge from Union Bancaire Privée, UBP SA, 96-98 rue du Rhône, P.O. Box 1320, 1211 Geneva 1, Switzerland (UBP), from UBP Asset Management (Europe) S.A., 287-289 route d'Arlon, 1150 Luxembourg, Grand Duchy of Luxembourg, and from Union Bancaire Gestion institutionnelle (France) SAS, 116 avenue des Charmp-Elysées, 75008 Paris, France. The English version of the prospectus of the Fund as well as a summary of investor rights associated with an investment in the Fund are available on www.ubp.com. The fund's management company may decide to terminate or cause to terminate the arrangements made for the marketing of its collective investment undertakings in accordance with Article 93a of Directive 2009/65/EC. The Swiss representative and paying agent of the foreign funds mentioned herein is UBP. The Funds' Legal Documents may be obtained free of charge from UBP, as indicated above.

Switzerland: UBP is authorised and regulated in Switzerland by the Swiss Financial Market Supervisory Authority (FINMA). The head office is Union Bancaire Privée, UBP SA, 96-98 rue du Rhône, P.O. Box 1320, 1211 Geneva 1, Switzerland.

United Kingdom: UBP is authorised in the United Kingdom by the Prudential Regulation Authority (PRA) and is subject to regulation by the Financial Conduct Authority (FCA) and limited regulation by the PRA

France: Sales and distribution are carried out by Union Bancaire Gestion Institutionnelle (France) SAS, a management company licensed by the French Autorité des Marchés Financiers, - licence n° AMF GP98041; 116, av. des Champs Elysées I 75008 Paris, France T +33 1 75 77 80 80 Fax +33 1 44 50 16 19 www.ubpamfrance.com

Luxembourg: through UBP Asset Management (Europe) S.A., a Management Company authorised under Chapter 15 of the Law of 17 December 2010 relating to undertakings for collective investment (the "2010 Law") and an Alternative Investment Fund Manager authorised under the Law of 12 July 2013 (the "AIFM Law"), which manages undertakings for collective investment subject to Part I of the 2010 law and other types of funds which qualify as alternative investment funds. 287-289, route d'Arlon P.O. Box 79 1150 Luxembourg 1" + 352 228 0071 F + 352 28 0071 F + 352

Hong Kong: UBP Asset Management Asia Limited (CE No.: AOB278) is licensed with the Securities and Futures Commission to carry on Type 1 – Dealing in Securities, Type 4 – Advising on Securities and Type 9 – Asset Management regulated activities. The document is intended only for Institutional or Corporate Professional Investor and not for public distribution. The contents of this document have not been reviewed by the Securities and Futures Commission in Hong Kong. Investment involves risks. Past performance is not indicative of future performance. Investors should refer to the fund prospectus for further details, including the product features and risk factors. The document is intended only for Institutional Professional Investor and not for public distribution. The contents of this document and any attachments/links contained in this document are for general information only and are not advice. The information does not take into account your specific investment objectives, financial situation and investmen needs and is not designed as a substitute for professional advice. You should seek independent professional advice regarding the suitability of an investment product, taking into account your specific investment objectives, financial situation and investment need before making an investment. The contents of this document and any attachments/links contained in this document have been prepared in good faith. UBP Asset Management Asia Limited (UBP AM Asia) and all of its affiliates accept no liability for any errors or omissions. Please note that the information may also have become outdated since its publication. UBP AM Asia makes no representation that such information is accurate, reliable or complete. In particular, any information sourced from third parties is rot necessarily endorsed by UBP AM Asia, and UBP AM Asia has not checked the accuracy or completeness of such third-party information.

Singapore: This document is intended only for accredited investors and institutional investors as defined under the Securities and Futur es Act (Cap. 289 of Singapore) ("SFA"). Persons other than accredited investors or institutional investors (as defined in the Singapore: This occument is milerated only for accordance with the conditions are desirable unless as defined unless that executines and rectal many and the information in this document. The financial products or services to which this material relates will only be made available to clients who are accredited investors or institutional investors under the SFA. This document has not been registered as a prospectus with the MAS. Accordingly, this document and any other document or material in connection with the offer or sale, or invitation for subscription or purchase, of this product the offered or sold, or be made the subject of an invitation for subscription or purchase, whether directly or indirectly, to persons in Singapore other than (i) to institutional investors under the Securities and Futures Act (Cap. 289) of Singapore ("SFA"), (ii) to relevant persons pursuant to Section 275(1) or 305(1), or any person pursuant to Section 275(1) or 305(2) of the SFA, and in accordance with the conditions of, any other applicable provision of the SFA. This advertisement has not been reviewed by the Monetary Authority of Singapore

² We remind you that depending on the country, certain share classes may or may not be registered. Please inform yourself about them before any subscription. Subscriptions to shares of the Fund can only be made on the basis of the current Key Investor Information Document (KIID), the full prospectus of the Fund, accompanied by the latest available audited annual report and the latest semi-annual report, if published thereafter and available from the fund's headquarters, the general distributor (Union Bancaire Privée, UBP SA, Geneva), or from the local representative for their country.